

# ESTONIA AND FDI

**Estonian Investment Agency** » investinestonia.com






## A few words about us

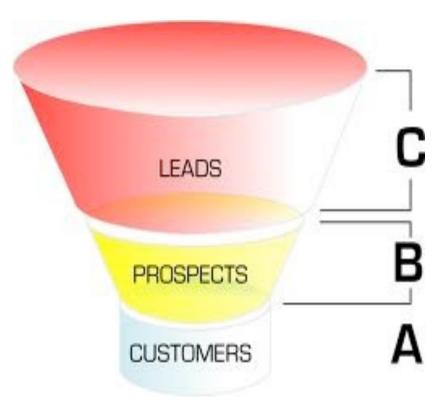
- EIA is a team of 18, part of Enterprise Estonia
- Representing Estonia's business community abroad:
  - Helsinki; Stockholm; St Petersburg; Hamburg; London;
     Shanghai; Tokyo; Silicon Valley
- We cover:
  - ICT; business services; cleantech; mechanical engineering; electronics



## Democenter



## How do we work?



### **International representations**

- Seminars and events
- Networking, contact base development
- Proactive target sales
- Business (+media)delegations
- Start-up connection point in Silicon Valley
- Democenter, investinestonia.com and publications

### Client service team

- Investment inquiries, investor visits
- Project advisory
- Aftercare / aftersales

### Aftercare team & county reps

 Client 'hand holding' upon securing the investment

## Results?

### 2012:

- 130 investment requests, 96 delegations
- 35 investment projects / 68,3 MEUR
- Jobs created: 1030

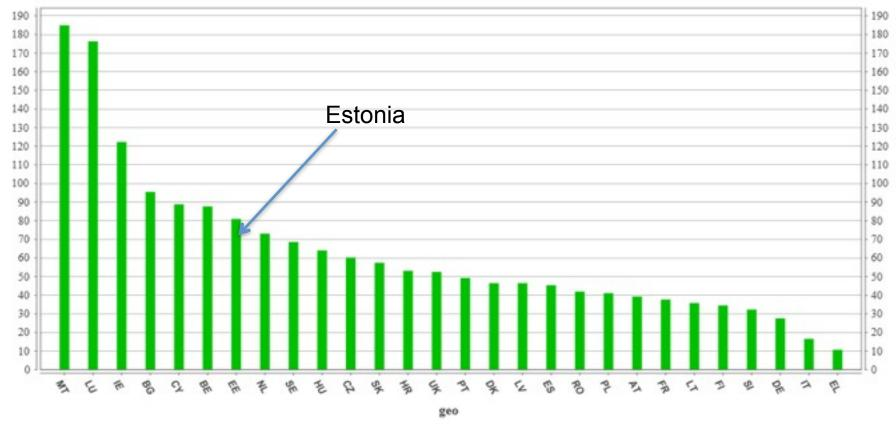
## H1 2013:

- 95 investment requests, ca 70 delegations and investor visits
- 15 investment projects / 44 MEUR





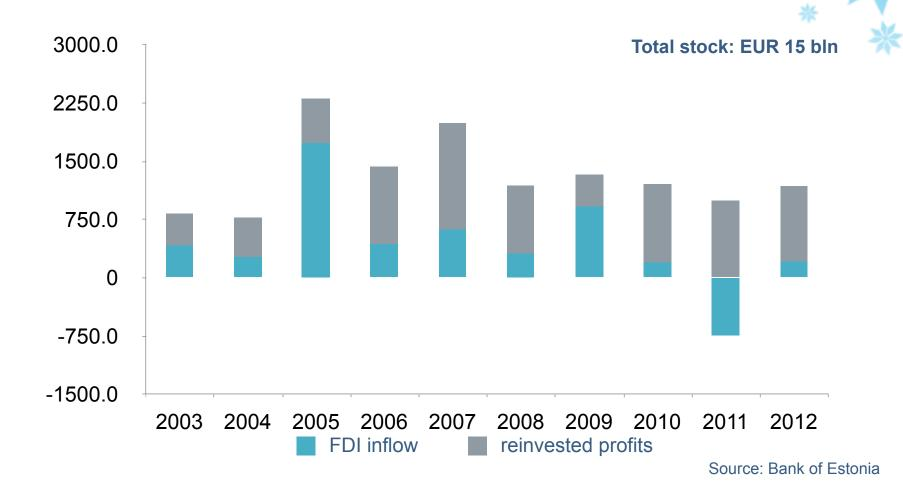
# We are still among most successful in FDI attraction



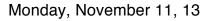
\*FDI as % of GDP, 2011 Source: Eurostat



# ...and it is still an upward curve.



Estonia.eu
Positively surprising



# ..but we are continuously \*\*\* mostly loved by our neighbors

| Sweden      | 27,1% |
|-------------|-------|
| Finland     | 23,0% |
| Netherlands | 9,9%  |
| Russia      | 4,9%  |
| Norway      | 4,6%  |
| Lithuania   | 3,0%  |
| Cypros      | 2,9%  |
| Denmark     | 2,5%  |
| Luxembourg  | 2,2%  |
| USA         | 2,2%  |
| Other       | 17,7% |

| Financial and insurance activities             | 24,1% |
|--|-------|
| Manufacturing                                  | 15,9% |
| Wholesale and retail trade                     | 12,9% |
| Real estate activities                         | 8,9%  |
| Professional, scientific, technical activities | 8,8%  |
| Transportation and storage                     | 5,7%  |
| Agriculture, foresty and fishery               | 2,7%  |
| Information and communication                  | 2,6%  |
| Other  | 18,4% |

FDI inflow by countries and activity, stock as of 30.06.2013 Source: Bank of Estonia





**SOURCE: IDA IRELAND** 



# The Estonian growth strategy

GOAL: PRODUCTIVITY TO 80% OF EU AVG BY 2020

2007 - 2013: TECHNOLOGY & INFRASTRUCTURE

2014 – 2020: PEOPLE & 'SMART ECONOMY'

#### Focus areas:

'Horizontal' IT
Health technologies and services
Efficient use of resources

#### Tools?

Focus of support schemes for the 2014 – 2020 is T&A and people

## The road ahead?

## **Challenges:**

- We are not the only ones in the neighborhood betting on these growth areas (but we do have a good headstart)
- We are seriously short of people (but most of them are smart, speak languages and like to innovate)

## **Opportunities:**

- We need comprehensive value offer for the growth areas
- We need to work together to help your businesses to move up the value ladder
- Govt can pave the way for business: build credibility for 'Made in Estonia'



## On the practical side...

## This is how we can help you:

- We'll share our presentations, publications and web
- Visit programs for your business partners
- Series of events in our target markets and elsewhere
- Regular regional sit-downs with municipalities and businesses to discuss hot issues
- Together with Chamber of Commerce, we arrange business delegations to accompany ministerial visits abroad

## Come talk about your ideas!



